

PRODUCT DETAILS

GILDAN®

G642L

Gildan Ladies' Softstyle® Fitted Tank



BACK VIEW



SIDE VIEW



Features

- Wide straps
- Satin label
- Rib knit trim applied to neckline and armhole
- Sideseam construction with stylish tapered cut
- Double-needle stitched sleeves and bottom hem
- Gildan's manufacturing process utilizes 45% renewable energy
- Gildan's Community Investment Program supports education, the environment, humanitarian aid and active living in the communities we do business in

Fabric

- 4.5 oz., 100% cotton deluxe 30-singles SoftStyle yarn

Sizes







- S - 2XL

Product Specifications

	S	M	L	XL	2XL
BODY LENGTH	25.25	26.25	27.25	28	28.5
BODY WIDTH	16	17	18.5	19.5	22
FULL BODY LENGTH	25.25	26.25	27.25	28	28.5



6 Available Colors

					
Azalea	Black	Cherry Red	Navy	Rs Sport Grey	White
PMS 2045	PMS 426	PMS 187	PMS 533	PMS coolgrey7	PMS white